





PERIODICITY: Weekly

EDITION: Nº 67, November 02nd, 2022

HIGHLIGHTS

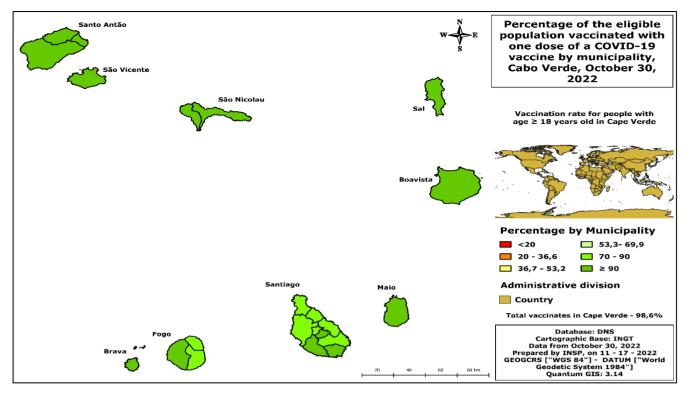
- The Covid-19 vaccination campaign started in March, 2021 in accordance with the National Plan for the Introduction of Vaccination against COVID-19 published in the Official Bulletin No. 19, February 18, 2021;
- As of October 30, approximately 321377 (98,6% of the target population) were vaccinated with the first dose of the vaccine against COVID-19 and 281309 (86,3%) of the eligible population were vaccinated with the second dose;
- By October 30, 110,2% (242072) of the general eligible population (≥ 18 years of age who do not belong to the risk groups defined in the PNIV against COVID-19) had been vaccinated with the first dose;
- As of October 30, the country had administered 813217 (74%) of the vaccines received through the COVAX mechanism and donations from partner countries;
- As of October 30, 47 674 adolescents (88.7%) of the eligible population) were vaccinated with one dose against Covid-19 and 40 185 (74, 7%) were fully vaccinated.
- As of October 30, a total of 125 138 (38,4%) booster doses had been administered in adults.
- As of October 30, a total of 20 854 (31, 6%) children from 5 to 11 years old have been vaccinated with the first dose of the vaccine against COVID-19.

NATIONAL VACCINATION RATE- 1st dose

Table 1. The number of people vaccinated with one dose against COVID-19 by municipality, Cabo Verde, October 30, 2022

Municipality	Nº of Adults vaccinated with 1 doses	Eligible population (≥ 18 years)	% Vaccinated
Ribeira Grande de Santiago	5443	5028	108,3
Praia	102102	95605	106,8
Tarrafal de São Nicolau	3768	3631	103,8
Sal	23025	22243	103,5
São Vicente	55888	54497	102,6
Ribeira Grande de Santo Antão	11006	10792	102,0
Maio	4307	4293	100,3
Paúl	4177	4213	99,1
São Lourenço dos Órgãos	4092	4124	99,2
Boa Vista	8308	8378	99,2
Porto Novo	10836	10976	98,7
Ribeira Brava	4797	4972	96,5
São Filipe	12898	13694	94,2
Brava	3331	3680	90,5
São Domingos	7974	8898	89,6
Santa Catarina de Santiago	21325	23838	89,5
Santa Catarina do Fogo	2586	2939	88,0
Santa Cruz	13007	15165	85,8
São Miguel	6825	8211	83,1
Mosteiros	4208	5107	82,4
São Salvador do Mundo	3635	4789	75,9
Tarrafal de Santiago	7839	10790	72,7
Total	321377	325863	98,6

As of October 30, **321 377 (98,6%)** individuals were vaccinated with the first dose, **85** more than in the previous week.



Source: MS

Map prepared by the National Health Observatory, INSP

Figure 1. Percentage of the eligible population vaccinated with one dose of a COVID-19 vaccine by municipality, Cabo Verde, October 30, 2022

Actions carried out

- Publication of the National Plan for the Introduction of Vaccination against Covid-19 https://Covid19.cv/wp-content/uploads/2021/02/bo 18-02-2021 19-ok.pdf
- Official publication of the establishment of the National Committee for the management of adverse events following immunization (AEFI).
 (https://www.ipcy.cy/imagos/logislacco/Resolucco_p_38_2021.pdf)

(https://www.incv.cv/images/legislacao/Resolucao-n-38_2021.pdf)

- Publication of Resolution No. 82/2021, which approved the requirement to present a valid negative RT-PCR or antigen test result, every fourteen days, or a COVID Vaccination Certificate, by public and private service providers that provide customer services or who have direct contact with the public, as well as those who share common spaces and means of transport with them, as a public health protection measure and to reinforce vaccination efforts, in view of the COVID-19 pandemic. <u>https://Covid19.cv/wp-content/uploads/2021/08/bo_23-08-</u> <u>2021_81.pdf</u>
- Approval of the COVID-19 Certificate, as a document proving the low risk of its holder being an active COVID-19 patient and as a measure to facilitate free movement and the carrying out of activities in the context of the Covid-19 pandemic. Approval of issuance, verification, and acceptance of COVID Certificates from Cabo Verde and recognition of COVID Certificates issued by other countries or multilateral institutions. https://covid19.cv/wp-content/uploads/2021/07/bo 30-07-2021 75.pdf
- Start of Vaccination of Adolescents from 12 to 17 years old with the Pfizer vaccine. The vaccination strategy used was vaccination in schools and high schools in the country, requiring parental authorization by signing the consent form.
- Beginning of the application of the booster dose or 3rd dose to people over 60 years of age, people with chronic illnesses, Health Professionals, Firefighters, Civil Protection professionals,

professionals at entry points, Police, Military personnel, teachers and support staff at schools, Civil Aviation and Maritime professionals as well as workers in the Tourism sector. This measure started from December 1st, 2021 according to directive nº 14/DN2021. <u>https://Covid19.cv/wpcontent/uploads/2022/01/Diretiva-14-2021-sobre-dose-de-reforco-e-grupos-alvo.pdf</u>

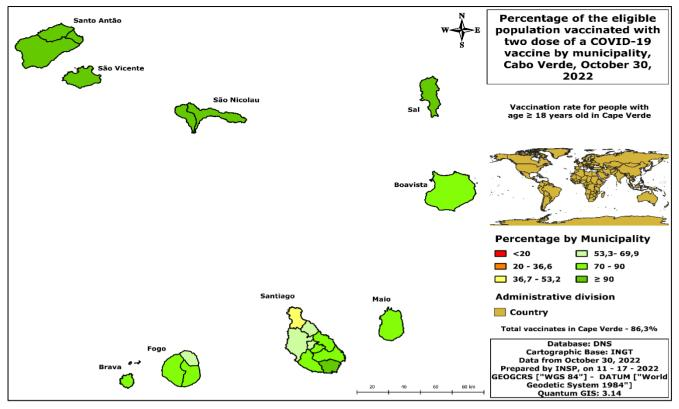
- The application of booster doses is now available to the general population over 18 years of age who had taken the 2nd dose of the vaccine, for more than 3 months and the Moderna Vaccine is being used in accordance with DNS directive, from January 4, 2022.
- The Ministry of Healthy has introduced the vaccination against COVID-19 in children from 5 to 11 years old, through the Extended Vaccination Program, in healty centers, kindergarten and schools.<u>https://minsaude.gov.cv/noticias/primeiro-ministro-lanca-a-camapanha-de-vacinacao-contra-covid19-para-criancas-dos-5-aos-11-anos/</u>.

NATIONAL VACCINATION RATE – 2nd dose

Table 2. Percentage of people fully vaccinated against COVID-19 by municipality, Cabo Verde, October 30, 2022

Municipality	Nº of Adults vaccinated with 2 doses	Eligible population (≥ 18 years)	% Vaccinated
Tarrafal de São Nicolau	3620	3631	99,7
Ribeira Grande de Santo Antão	10473	10792	97,0
São Vicente	52944	54497	97,2
Sal	21184	22243	95,2
Paúl	3937	4213	93,4
Porto Novo	10230	10976	93,2
Praia	88703	95605	92,8
R ibeira Brava	4529	4972	91,1
Maio	3862	4293	90,0
Boa Vista	7402	8378	88,4
São Filipe	11549	13694	84,3
Brava	3086	3680	83,9
São Lourenço dos Órgãos	3456	4124	83,8
São Domingos	7211	8898	81,0
Santa Cruz	11346	15165	74,8
Ribeira Grande de Santiago	3640	5028	72,4
Santa Catarina do Fogo	2065	2939	70,3
Mosteiros	3522	5107	69,0
Santa Catarina de Santiago	15440	23838	64,8
São Miguel	4851	8211	59,1
São Salvador do Mundo	2755	4789	57,5
Tarrafal de Santiago	5504	10790	51,0
Total	281309	325863	86,3

By October 30, **281 309 (86,3%)** people had been vaccinated with the two doses, 1**26** more people than in the previous week.



Source: MS

Figure 2. Percentage of the eligible population vaccinated with two dose of a COVID-19 vaccine by municipality, Cabo Verde, October 30, 2022.

Table 3. Number of vaccine doses received by Cabo Verde, October 30, 2022

Vacina/Fabricante	Number of vaccine doses	Date received	Mecanismo
AstraZeneca/SII	24 000	12/03/2021	COVAX
Pfizer	5 850	14/03/2021	COVAX
AstraZeneca	24 000	14/05/2021	Donation by Portugal
AstraZeneca	31 200	04/06/2021	COVAX/ Donation by – France
AstraZeneca	100 000	07/06/2021	Donation by Hungry
Sinopharm	50000	11/06/2021	Donation by China
AstraZeneca	150 000	05/07/2021	Donation by Holland
AstraZeneca	24 000	16/07/2021	Donation by Portugal
AstraZeneca	150 000	03/09/2021	Donation by Eslovénia
AstraZeneca	56000	13/09/2021	Donation by Luxemburg
Moderna	100100	03/10/2021	COVAX/ Donation by USA
AstraZeneca	30 000	29/11/2021	Donation by Portugal
Pfizer	64350	07/12/2021	COVAX/ Donation by – EUA
Pfizer	70200	10/12/2021	COVAX/ Donation by – EUA
Pfizer	65520	13/12/2021	COVAX/ Donation by – EUA
Pfizer	100 620	02/03/2022	COVAX/ Donation by – EUA
Pfizer (doses pediátricas	52800	23/07/2022	COVAX/Doação – EUA
Total	1 098 640	Doses administradas 813217 (74%)	

As of the October 30, Cabo Verde had administered 813 217 (74%) doses of the available vaccines.

Table 4. Number of people	vaccinated against COVIL	D-19 by risk groups, Cabo	o Verde, October 30, 2022
---------------------------	--------------------------	---------------------------	---------------------------

Groups	Estimated population in the National Vaccination Plan (≥ 18 years)	Number of people vaccinated with the 1st dose	Percentage (%)
Health professionals	4272	5094	119,2
People with and over 60 years	49080	43595	88,8
People with chronic illness (diabetes, cardiovascular disease, etc.)	24500	13182	53,8
Personnel of the tourism industry	11280	4849	43,0
Personnel of International Points of Entry (ports and airports)	1500	1448	96,5
Teachers and support staff in schools	10000	6675	66,8
Police	1943	1741	89,6
Military	1775	1387	78,1
Fire Department and Civil Protection Personnel	320	300	93,8
Civil Aviation and Maritime Personnel*	1500	1020	68,0
General eligible population (people ≥ 18 years not belonging to any of the groups mentioned above)	219693	242072	110,2
Total of the eligible population	325863	321377	98,6

* Following the guidelines of WHO/ICAO/ILO/IMO/ IOM (Joint Statement on prioritization of COVID-19 vaccination for seafarers and aircrew, 25 march, 2021)

From the June 28 to October 30, 2022, **132643 young** people aged between 18 and 39 years had received the one (1) dose of the vaccine against COVID-19, this represents **73,7%** of the estimated population in this age group for the current year, (data from Census 2021 by INE).

In relation to the booster dose, a total of **125138** doses have been administered in adults **(38,4%)** of the eligible adult population).

Adolescent vaccination rates

Table 5. Percentage of eligible adolescents vaccinated with one dose against COVID-19, October 30, 2022.

Municipality	Estimated population between 12 and 17 years	Number of adolescents vaccinated with the 1st dose	%
São Lourenço do Órgãos	751	807	107,5
Tarrafal de São Nicolau	593	605	102,0
Maio	713	720	101,0
Ribeira Grande de Santo Antão	1529	1519	99,3
Paúl	563	555	98,6
Ribeira Brava	769	745	96,9
Praia	15511	15041	97,0
São Vicente	7234	6969	96,3
Porto Novo	1810	1665	92,0
São Domingos	1759	1573	89,4
Brava	610	538	88,2
Santa Catarina de Fogo	574	517	90,1
São Filipe	2389	2035	85,2
Santa Catarina de Santiago	4561	3758	82,4
Sal	3487	2826	81,0
Boa Vista	1190	963	80,9
São Miguel	1608	1284	79,9
Ribeira Grande de Santiago	899	702	78,1
Mosteiros	1001	735	73,4
Santa Cruz	3165	2279	72,0
Tarrafal de Santiago	2071	1257	60,7
São Salvador do Mundo	976	581	59,5
Total	53763	47674	88,7

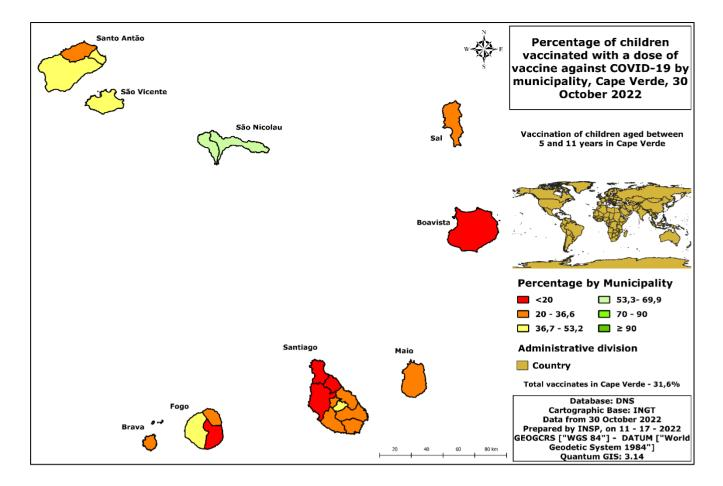
As of October 30, 2022, 47674 (88,7%) of the estimated eligible adolescent population was vaccinated with one against Covid-19 and 40 185 (74,7%) were fully vaccinated.

Vaccination rates in children from 5 to 11

Table 6. Percentage of eligible children vaccinated with one dose against COVID-19, October 30, 2022.

Municipality	Estimated population between 5 and 11 years	Number of adolescents vaccinated with the 1st dose	%
São Lourenço dos Órgãos	661	441	66,7
Tarrafal de São Nicolau	789	482	61,1
Maio	8377	4365	52,1
Ribeira Grande de Santo Antão	2840	1318	46,4
Paúl	852	365	42,8
Ribeira Brava	642	261	40,7
Praia	2117	795	37,6
São Vicente	1782	647	36,3
Porto Novo	792	263	33,2
São Domingos	20109	6620	32,9
Brava	1024	289	28,2
Santa Catarina do Fogo	1180	323	27,4
São Filipe	811	209	25,8
Santa Catarina de Santiago	4091	990	24,2
Sal	4481	1072	23,9
Boa Vista	1058	242	22,9
São Miguel	2070	430	20,8
Ribeira Grande de Santiago	1837	323	17,6
Mosteiros	5699	950	16,7
Santa Cruz	2381	387	16,3
Tarrafal de Santiago	674	41	6,1
São Salvador do Mundo	1810	41	2,3
Total	66077	20854	31,6

As of October 30, a total of **20854 (31,6%)** children from 5 to 11 years have been vaccinated with the first dose of the vaccine against COVID-19.



Recommendations from health authorities

- If you experience any symptoms after vaccination, contact the nearest health centre or call the free hotline 800 11 12 for guidance or through the website <u>https://Covid19.cv/vacinas/</u> and fill in the form to report adverse effects following immunization to the Independent Health Regulatory Authority (ERIS).
- Keep the vaccination certificate that serves as proof of vaccination against the COVID-19.
- The booster dose is available for the entire population over 18 years of age who have completed their vaccination schedule for more than 3 months, in two doses.
- The **Nha Card** platform platform that issues the Covid19 certificate with a booster dose. Request or renew your certificate on the website: <u>www.nhacard.gov.cv</u>
- People vaccinated with the first dose and who have already completed 2 months, should look for the vaccination posts to take their second dose of vaccine. To take the booster dose the person must have completed 3 months after taking their 2nd dose.

#VacinaçãoCovid19 #VacinasSalvamVidas

Technical Team:

Ministry of Health, Cabo Verde National Health Directorate National Institute of Public Health, Cabo Verde National Health Observatory

Edition e Publication: National Institute of Public Health, Cabo Verde

Contact: Tel.: (00238) 333 11 04 Email: catarina.veiga@ms.gov.cv











Toll-free hotline: 800 11 12