





HIGHLIGHTS

- The Covid-19 vaccination campaign started in March, 2021 in accordance with the National Plan for the Introduction of Vaccination against COVID-19 published in the Official Bulletin No. 19, February 18, 2021;
- As of november 20, approximately 321534 (98,7% of the target population) were vaccinated with the first dose of the vaccine against COVID-19 and 281521 (86,4%) of the eligible population were vaccinated with the second dose;
- By november 20, 110,3% (242225) of the general eligible population (≥ 18 years of age who do not belong to the risk groups defined in the PNIV against COVID-19) had been vaccinated with the first dose;
- As of november 20, the country had administered 828264 (73,1%) of the vaccines received through the COVAX mechanism and donations from partner countries;
- As of november 20, 47788 adolescents (88.9%) of the eligible population) were vaccinated with one dose against Covid-19 and 40296 (75%) were fully vaccinated.
- As of november 20, a total of 126176 (38,7%) booster doses had been administered in adults.
- As of november 20, a total of 24188 (36,6%) children from 5 to 11 years old have been vaccinated with the first dose of the vaccine against COVID-19 and 9396 (14.2) were fully vaccinated.

Toll-free hotline: 800 11 12

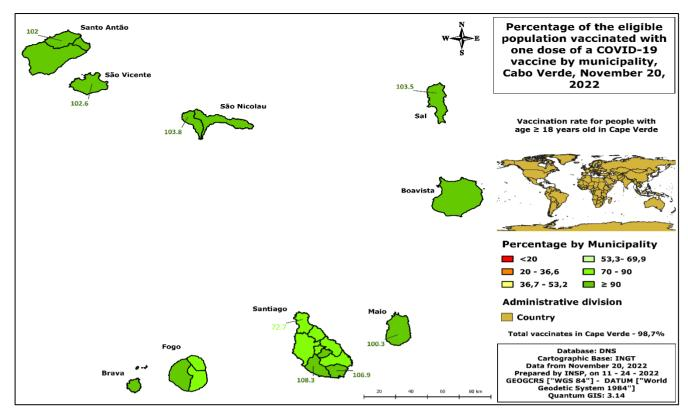
www.covid19.cv/vacinas

NATIONAL VACCINATION RATE- 1st dose

Table 1. The number of people vaccinated with one dose against COVID-19 by municipality, Cabo Verde, November 20, 2022

Municipality	Nº of Adults vaccinated with 1 doses	Eligible population (≥ 18 years)	% Vaccinated
Ribeira Grande de Santiago	5444	5028	108,3
Praia	102177	95605	106,9
Tarrafal de São Nicolau	3769	3631	103,8
Sal	23032	22243	103,5
São Vicente	55900	54497	102,6
Ribeira Grande de Santo Antão	11006	10792	102,0
Maio	4307	4293	100,3
Paúl	4177	4213	99,1
São Lourenço dos Órgãos	4095	4124	99,3
Boa Vista	8309	8378	99,2
Porto Novo	10836	10976	98,7
Ribeira Brava	4798	4972	96,5
São Filipe	12909	13694	94,3
Brava	3331	3680	90,5
São Domingos	7975	8898	89,6
Santa Catarina de Santiago	21335	23838	89,5
Santa Catarina do Fogo	2586	2939	88,0
Santa Cruz	13019	15165	85,8
São Miguel	6833	8211	83,2
Mosteiros	4211	5107	82,5
São Salvador do Mundo	3637	4789	75,9
Tarrafal de Santiago	7848	10790	72,7
Total	321534	325863	98,7

As of November 20, **321 534 (98,7%)** individuals were vaccinated with the first dose, **24** more than in the previous week.



Source: MS Map prepared by the National Health Observatory, INSP

Figure 1. Percentage of the eligible population vaccinated with one dose of a COVID-19 vaccine by municipality, Cabo Verde, November 20, 2022

Actions carried out

- Publication of the National Plan for the Introduction of Vaccination against Covid-19 https://Covid19.cv/wp-content/uploads/2021/02/bo 18-02-2021 19-ok.pdf
- Official publication of the establishment of the National Committee for the management of adverse events following immunization (AEFI).
 (https://www.incv.cv/images/legislacao/Resolucao-n-38 2021.pdf)
- Publication of Resolution No. 82/2021, which approved the requirement to present a valid negative RT-PCR or antigen test result, every fourteen days, or a COVID Vaccination Certificate, by public and private service providers that provide customer services or who have direct contact with the public, as well as those who share common spaces and means of transport with them, as a public health protection measure and to reinforce vaccination efforts, in view of the COVID-19 pandemic. https://covid19.cv/wp-content/uploads/2021/08/bo 23-08-2021 81.pdf
- Approval of the COVID-19 Certificate, as a document proving the low risk of its holder being an active COVID-19 patient and as a measure to facilitate free movement and the carrying out of activities in the context of the Covid-19 pandemic. Approval of issuance, verification, and acceptance of COVID Certificates from Cabo Verde and recognition of COVID Certificates issued by other countries or multilateral institutions. https://covid19.cv/wp-content/uploads/2021/07/bo 30-07-2021 75.pdf
- Start of Vaccination of Adolescents from 12 to 17 years old with the Pfizer vaccine. The vaccination strategy used was vaccination in schools and high schools in the country, requiring parental authorization by signing the consent form.

- Beginning of the application of the booster dose or 3rd dose to people over 60 years of age, people with chronic illnesses, Health Professionals, Firefighters, Civil Protection professionals, professionals at entry points, Police, Military personnel, teachers and support staff at schools, Civil Aviation and Maritime professionals as well as workers in the Tourism sector. This measure started from December 1st, 2021 according to directive nº 14/DN2021. https://covid19.cv/wpcontent/uploads/2022/01/Diretiva-14-2021-sobre-dose-de-reforco-e-grupos-alvo.pdf
- The application of booster doses is now available to the general population over 18 years of age who had taken the 2nd dose of the vaccine, for more than 3 months and the Moderna Vaccine is being used in accordance with DNS directive, from January 4, 2022.
- The Ministry of Healthy has introduced the vaccination against COVID-19 in children from 5 to 11 years old, through the Extended Vaccination Program, in healty centers, kindergarten and schools.https://minsaude.gov.cv/noticias/primeiro-ministro-lanca-a-camapanha-de-vacinacao-contra-covid19-para-criancas-dos-5-aos-11-anos/.

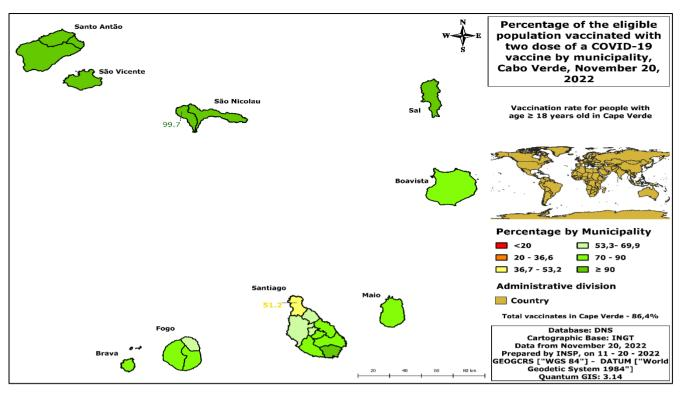
NATIONAL VACCINATION RATE - 2nd dose

Table 2. Percentage of people fully vaccinated against COVID-19 by municipality, Cabo Verde, November 20, 2022

Municipality	Nº of Adults vaccinated with 2 doses	Eligible population (≥ 18 years)	% Vaccinated
Tarrafal de São Nicolau	3620	3631	99,7
Ribeira Grande de Santo Antão	10473	10792	97,0
São Vicente	52961	54497	97,2
Sal	21196	22243	95,3
Paúl	3937	4213	93,4
Porto Novo	10230	10976	93,2
Praia	88852	95605	92,9
Ribeira Brava	4530	4972	91,1
Maio	3862	4293	90,0
Boa Vista	7404	8378	88,4
São Filipe	11567	13694	84,5
Brava	3086	3680	83,9
São Lourenço dos Órgãos	3458	4124	83,9
São Domingos	7213	8898	81,1
Santa Cruz	11363	15165	74,9
Ribeira Grande de Santiago	3642	5028	72,4
Santa Catarina do Fogo	2065	2939	70,3
Mosteiros	3523	5107	69,0
Santa Catarina de Santiago	15463	23838	64,9
São Miguel	4861	8211	59,2
São Salvador do Mundo	2757	4789	57,6
Tarrafal de Santiago	5520	10790	51,2
Total	281583	325863	86,4

By November 20, **281 83 (86,4%)** people had been vaccinated with the two doses, **62** more people than in the previous week.

Toll-free hotline: 800 11 12



Source: MS

Figure 2. Percentage of the eligible population vaccinated with two dose of a COVID-19 vaccine by municipality, Cabo Verde, November 20, 2022

Table 3. Number of vaccine doses received by Cabo Verde, November 20, 2022

Vacina/Fabricante	Number of vaccine doses	Date received	Mecanismo
AstraZeneca/SII	24 000	12/03/2021	COVAX
Pfizer	5 850	14/03/2021	COVAX
AstraZeneca	24 000	14/05/2021	Donation by Portugal
AstraZeneca	31 200	04/06/2021	COVAX/ Donation by – France
AstraZeneca	100 000	07/06/2021	Donation by Hungry
Sinopharm	50000	11/06/2021	Donation by China
AstraZeneca	150 000	05/07/2021	Donation by Holland
AstraZeneca	24 000	16/07/2021	Donation by Portugal
AstraZeneca	150 000	03/09/2021	Donation by Eslovénia
AstraZeneca	56000	13/09/2021	Donation by Luxemburg
Moderna	100100	03/10/2021	COVAX/ Donation by USA
AstraZeneca	30 000	29/11/2021	Donation by Portugal
Pfizer	64350	07/12/2021	COVAX/ Donation by – EUA
Pfizer	70200	10/12/2021	COVAX/ Donation by – EUA
Pfizer	65520	13/12/2021	COVAX/ Donation by – EUA
Pfizer	100 620	02/03/2022	COVAX/ Donation by – EUA
Pfizer (doses pediátricas)	52800	23/07/2022	COVAX/Doação – EUA
Pfizer (doses pediátricas)	33600	07/11/2022	COVAX/Doação — EUA
Total	1 132 240	Administared: 828264 (73,1%)	

As of the November 20, Cabo Verde had administered **828264 (73,1%)** doses of the available vaccines.

Table 4. Number of people vaccinated against COVID-19 by risk groups, Cabo Verde, November 20, 2022

Groups	Estimated population in the National Vaccination Plan (≥ 18 years)	Number of people vaccinated with the 1st dose	Percentage (%)
Health professionals	4272	5094	119,2
People with and over 60 years	49080	43595	88,8
People with chronic illness (diabetes, cardiovascular disease, etc.)	24500	13182	53,8
Personnel of the tourism industry	11280	4849	43,0
Personnel of International Points of Entry (ports and airports)	1500	1448	96,5
Teachers and support staff in schools	10000	6675	66,8
Police	1943	1741	89,6
Military	1775	1387	78,1
Fire Department and Civil Protection Personnel	320	300	93,8
Civil Aviation and Maritime Personnel*	1500	1020	68,0
General eligible population (people ≥ 18 years not belonging to any of the groups mentioned above)	219693	242225	110,3
Total of the eligible population	325863	321534	98,7

^{*} Following the guidelines of WHO/ICAO/ILO/IMO/ IOM (Joint Statement on prioritization of COVID-19 vaccination for seafarers and aircrew, 25 march, 2021)

From the June 28 to November 20, 2022, **132766** young people aged between 18 and 39 years had received the one (1) dose of the vaccine against COVID-19, this represents **73,8%** of the estimated population in this age group for the current year, (data from Census 2021 by INE).

In relation to the booster dose, a total of **126176** doses have been administered in adults **(38,7%)** of the eligible adult population).

Adolescent vaccination rates

Table 5. Percentage of eligible adolescents vaccinated with one dose against COVID-19, November 20, 2022.

Municipality	Estimated population between 12 and 17 years	Number of adolescents vaccinated with the 1st dose	%
São Lourenço do Órgãos	751	808	107,6
Tarrafal de São Nicolau	593	605	102,0
Maio	713	720	101,0
Ribeira Grande de Santo Antão	1529	1519	99,3
Paúl	563	555	98,6
Ribeira Brava	769	745	96,9
Praia	15511	15101	97,4
São Vicente	7234	6988	96,6
Porto Novo	1810	1666	92,0
São Domingos	1759	1573	89,4
Brava	610	538	88,2
Santa Catarina de Fogo	574	517	90,1
São Filipe	2389	2037	85,3
Santa Catarina de Santiago	4561	3775	82,8
Sal	3487	2834	81,3
Boa Vista	1190	964	81,0
São Miguel	1608	1287	80,0
Ribeira Grande de Santiago	899	702	78,1
Mosteiros	1001	737	73,6
Santa Cruz	3165	2279	72,0
Tarrafal de Santiago	2071	1257	60,7
São Salvador do Mundo	976	581	59,5
Total	53763	47788	88,9

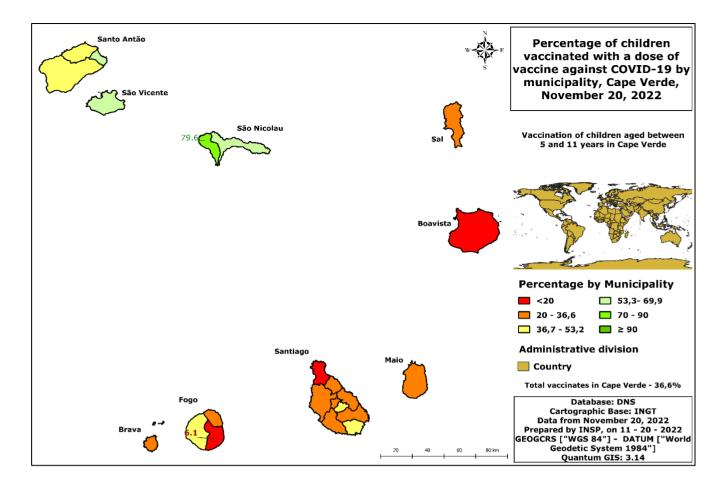
As of November 20, 2022, 47788 (88,9%) of the estimated eligible adolescent population was vaccinated with one against Covid-19 and 40 296 (75%) were fully vaccinated.

Vaccination rates in children from 5 to 11 years

Table 6. Percentage of eligible children vaccinated with one dose against COVID-19, November 20, 2022.

Municipality	Estimated population between 5 and 11 years	Number of children vaccinated with the 1st dose	%
Tarrafal de São Nicolau	661	526	79,6
Ribeira Brava	789	515	65,3
São Vicente	8377	4900	58,5
Paúl	642	367	57,2
São Filipe	2840	1445	50,9
Ribeira Grande de Santo Antão	1782	890	49,9
Porto Novo	2117	1020	48,2
São Lourenço dos Órgãos	852	375	44
Praia	20109	7371	36,7
Mosteiros	1180	419	35,5
Maio	792	269	34
São Salvador Mundo	1024	294	28,7
Santa Cruz	4091	1163	28,4
Ribeira Grande de Santiago	1058	288	27,2
Sal	4481	1195	26,7
Brava	811	213	26,3
São Miguel	1837	483	26,3
Santa Catarina de Santiago	5699	1335	23,4
São Domingos	2070	478	23,1
Tarrafal de Santiago	2381	387	16,3
Boa Vista	1810	214	11,8
Santa Catarina do Fogo	674	41	6,1
Total	66077	24188	36,6

As of November 20, a total of **24188 (36,6%)** children from 5 to 11 years have been vaccinated with the first dose of the vaccine against COVID-19, **506** more children more than in the previous week and **9396 (14.2%)** were fully vaccinated.



Recommendations from health authorities

- If you experience any symptoms after vaccination, contact the nearest health centre or call the free hotline 800 11 12 for guidance or through the website https://Covid19.cv/vacinas/ and fill in the form to report adverse effects following immunization to the Independent Health Regulatory Authority (ERIS).
- Keep the vaccination certificate that serves as proof of vaccination against the COVID-19.
- The booster dose is available for the entire population over 18 years of age who have completed their vaccination schedule for more than 3 months, in two doses.
- The **Nha Card** platform platform that issues the Covid19 certificate with a booster dose. Request or renew your certificate on the website: www.nhacard.gov.cv
- People vaccinated with the first dose and who have already completed 2 months, should look
 for the vaccination posts to take their second dose of vaccine. To take the booster dose the
 person must have completed 3 months after taking their 2nd dose.

Technical Team:

Ministry of Health, Cabo Verde National Health Directorate National Institute of Public Health, Cabo Verde National Health Observatory

Edition e Publication: National Institute of Public Health, Cabo Verde

Contact: Tel.: (00238) 333 11 04 Email: catarina.veiga@ms.gov.cv









