





PERIODICITY: Weekly

EDITION: Nº 71, November 30th, 2022

HIGHLIGHTS

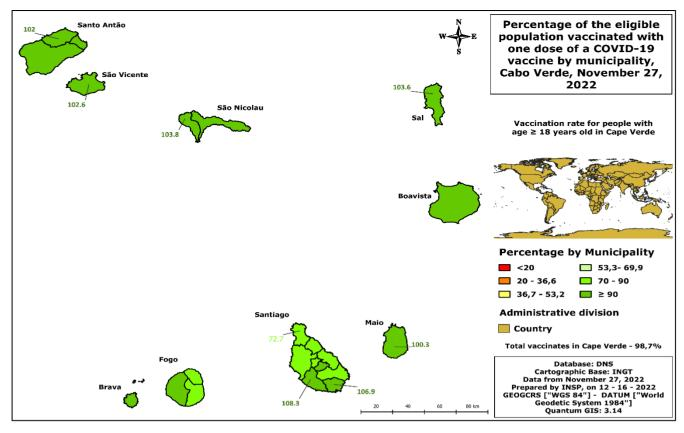
- The Covid-19 vaccination campaign started in March, 2021 in accordance with the National Plan for the Introduction of Vaccination against COVID-19 published in the Official Bulletin No. 19, February 18, 2021;
- As of november 27, approximately 321594 (98,7% of the target population) were vaccinated with the first dose of the vaccine against COVID-19 and 281681 (86,4%) of the eligible population were vaccinated with the second dose;
- By november 27, 110,3% (242282) of the general eligible population (≥ 18 years of age who do not belong to the risk groups defined in the PNIV against COVID-19) had been vaccinated with the first dose;
- As of november 27, the country had administered 834990 (73,7%) of the vaccines received through the COVAX mechanism and donations from partner countries;
- As of november 27, 47845 adolescents (89.0%) of the eligible population) were vaccinated with one dose against Covid-19 and 40386 (75%) were fully vaccinated.
- As of november 27, a total of 126484 (38,8%) booster doses had been administered in adults.
- As of november 27, a total of 27531 (41,6%) children from 5 to 11 years old have been vaccinated with the first dose of the vaccine against COVID-19 and 9396 (14.2) were fully vaccinated.

NATIONAL VACCINATION RATE- 1st dose

Table 1. The number of people vaccinated with one dose against COVID-19 by municipality, Cabo Verde, November 27, 2022

Municipality	Nº of Adults vaccinated with 1 doses	Eligible population (≥ 18 years)	% Vaccinated
Ribeira Grande de Santiago	5446	5028	108,3
Praia	102201	95605	106,9
Tarrafal de São Nicolau	3770	3631	103,8
Sal	23039	22243	103,6
São Vicente	55907	54497	102,6
Ribeira Grande de Santo Antão	11008	10792	102,0
Maio	4307	4293	100,3
Paúl	4177	4213	99,1
São Lourenço dos Órgãos	4095	4124	99,3
Boa Vista	8309	8378	99,2
Porto Novo	10836	10976	98,7
Ribeira Brava	4798	4972	96,5
São Filipe	12913	13694	94,3
Brava	3331	3680	90,5
São Domingos	7978	8898	89,7
Santa Catarina de Santiago	21335	23838	89,5
Santa Catarina do Fogo	2586	2939	88,0
Santa Cruz	13027	15165	85,9
São Miguel	6834	8211	83,2
Mosteiros	4211	5107	82,5
São Salvador do Mundo	3637	4789	75,9
Tarrafal de Santiago	7849	10790	72,7
Total	321594	325863	98,7

As of November 27, **325 863 (98,7%)** individuals were vaccinated with the first dose, **60** more than in the previous week.



Source: MS

Map prepared by the National Health Observatory, INSP

Figure 1. Percentage of the eligible population vaccinated with one dose of a COVID-19 vaccine by municipality, Cabo Verde, November 27, 2022

Actions carried out

- Publication of the National Plan for the Introduction of Vaccination against Covid-19 https://Covid19.cv/wp-content/uploads/2021/02/bo 18-02-2021 19-ok.pdf
- Official publication of the establishment of the National Committee for the management of adverse events following immunization (AEFI). (https://www.incv.cv/images/legislacao/Resolucao-n-38_2021.pdf)
- Publication of Resolution No. 82/2021, which approved the requirement to present a valid negative RT-PCR or antigen test result, every fourteen days, or a COVID Vaccination Certificate, by public and private service providers that provide customer services or who have direct contact with the public, as well as those who share common spaces and means of transport with them, as a public health protection measure and to reinforce vaccination efforts, in view of the COVID-19 pandemic. <u>https://Covid19.cv/wp-content/uploads/2021/08/bo_23-08-2021_81.pdf</u>
- Approval of the COVID-19 Certificate, as a document proving the low risk of its holder being an active COVID-19 patient and as a measure to facilitate free movement and the carrying out of activities in the context of the Covid-19 pandemic. Approval of issuance, verification, and acceptance of COVID Certificates from Cabo Verde and recognition of COVID Certificates issued by other countries or multilateral institutions. https://covid19.cv/wp-content/uploads/2021/07/bo 30-07-2021 75.pdf
- Start of Vaccination of Adolescents from 12 to 17 years old with the Pfizer vaccine. The vaccination strategy used was vaccination in schools and high schools in the country, requiring parental authorization by signing the consent form.

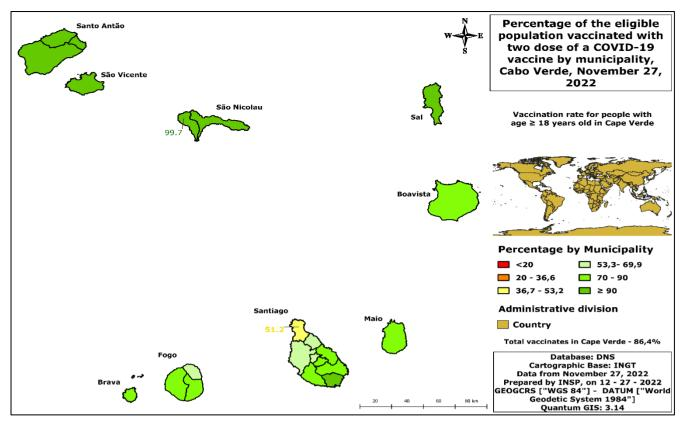
- Beginning of the application of the booster dose or 3rd dose to people over 60 years of age, people with chronic illnesses, Health Professionals, Firefighters, Civil Protection professionals, professionals at entry points, Police, Military personnel, teachers and support staff at schools, Civil Aviation and Maritime professionals as well as workers in the Tourism sector. This measure started from December 1st, 2021 according to directive nº 14/DN2021. https://covid19.cv/wp-content/uploads/2022/01/Diretiva-14-2021-sobre-dose-de-reforco-e-grupos-alvo.pdf
- The application of booster doses is now available to the general population over 18 years of age who had taken the 2nd dose of the vaccine, for more than 3 months and the Moderna Vaccine is being used in accordance with DNS directive, from January 4, 2022.
- The Ministry of Healthy has introduced the vaccination against COVID-19 in children from 5 to 11 years old, through the Extended Vaccination Program, in healty centers, kindergarten and schools.<u>https://minsaude.gov.cv/noticias/primeiro-ministro-lanca-a-camapanha-de-vacinacao-contra-covid19-para-criancas-dos-5-aos-11-anos/</u>.

NATIONAL VACCINATION RATE – 2nd dose

Table 2. Percentage of people fully vaccinated against COVID-19 by municipality, Cabo Verde, November 27,2022

Municipality	Nº of Adults vaccinated with 2 doses	Eligible population (≥ 18 years)	% Vaccinated
Tarrafal de São Nicolau	3621	3631	99,7
Ribeira Grande de Santo Antão	10473	10792	97,0
São Vicente	52968	54497	97,2
Sal	21203	22243	95,3
Paúl	3937	4213	93,4
Porto Novo	10231	10976	93,2
Praia	88901	95605	93,0
Ribeira Brava	4532	4972	91,2
Maio	3862	4293	90,0
Boa Vista	7404	8378	88,4
São Filipe	11573	13694	84,5
Brava	3087	3680	83,9
São Lourenço dos Órgãos	3459	4124	83,9
São Domingos	7216	8898	81,1
Santa Cruz	11370	15165	75,0
Ribeira Grande de Santiago	3643	5028	72,5
Santa Catarina do Fogo	2065	2939	70,3
Mosteiros	3523	5107	69,0
Santa Catarina de Santiago	15465	23838	64,9
São Miguel	4867	8211	59,3
São Salvador do Mundo	2757	4789	57,6
Tarrafal de Santiago	5524	10790	51,2
Total	281681	325863	86,4

By November 27, **281 681 (86,4%)** people had been vaccinated with the two doses, **160** more people than in the previous week.



Source: MS

Figure 2. Percentage of the eligible population vaccinated with two dose of a COVID-19 vaccine by municipality, Cabo Verde, November 27, 2022

Table 3. Number of vaccine dose	s received by Cabo	Verde, November	27, 2022
---------------------------------	--------------------	-----------------	----------

Vacina/Fabricante	Number of vaccine doses	Date received	Mecanismo	
AstraZeneca/SII	24 000	12/03/2021	COVAX	
Pfizer	5 850	14/03/2021	COVAX	
AstraZeneca	24 000	14/05/2021	Donation by Portugal	
AstraZeneca	31 200	04/06/2021	COVAX/ Donation by – France	
AstraZeneca	100 000	07/06/2021	Donation by Hungry	
Sinopharm	50000	11/06/2021	Donation by China	
AstraZeneca	150 000	05/07/2021	Donation by Holland	
AstraZeneca	24 000	16/07/2021	Donation by Portugal	
AstraZeneca	150 000	03/09/2021	Donation by Eslovénia	
AstraZeneca	56000	13/09/2021	Donation by Luxemburg	
Moderna	100100	03/10/2021	COVAX/ Donation by USA	
AstraZeneca	30 000	29/11/2021	Donation by Portugal	
Pfizer	64350	07/12/2021	COVAX/ Donation by – EUA	
Pfizer	70200	10/12/2021	COVAX/ Donation by – EUA	
Pfizer	65520	13/12/2021	COVAX/ Donation by – EUA	
Pfizer	100 620	02/03/2022	COVAX/ Donation by – EUA	
Pfizer (doses pediátricas)	52800	23/07/2022	COVAX/Doação – EUA	
Pfizer (doses pediátricas)	33600	07/11/2022	COVAX/Doação – EUA	
Total	1 132 240	Doses administradas: 834990 (73,7%)		

As of the November 27, Cabo Verde had administered **834990 (73,7%)** doses of the available vaccines.

Groups	Estimated population in the National Vaccination Plan (≥ 18 years)	Number of people vaccinated with the 1st dose	Percentage (%)
Health professionals	4272	5094	119,2
People with and over 60 years	49080	43595	88,8
People with chronic illness (diabetes, cardiovascular disease, etc.)	24500	13182	53,8
Personnel of the tourism industry	11280	4849	43,0
Personnel of International Points of Entry (ports and airports)	1500	1448	96,5
Teachers and support staff in schools	10000	6675	66,8
Police	1943	1741	89,6
Military	1775	1387	78,1
Fire Department and Civil Protection Personnel	320	300	93,8
Civil Aviation and Maritime Personnel*	1500	1020	68,0
General eligible population (people ≥ 18 years not belonging to any of the groups mentioned above)	219693	242282	110,3
Total of the eligible population	325863	321594	98,7

Table 4. Number of people vaccinated against COVID-19 by risk groups, Cabo Verde, November 27, 2022

* Following the guidelines of WHO/ICAO/ILO/IMO/ IOM (Joint Statement on prioritization of COVID-19 vaccination for seafarers and aircrew, 25 march, 2021)

From the June 28 to November 27, 2022, **132806 young** people aged between 18 and 39 years had received the one (1) dose of the vaccine against COVID-19, this represents **73,8%** of the estimated population in this age group for the current year, (data from Census 2021 by INE).

In relation to the booster dose, a total of **126484** doses have been administered in adults **(38,8%)** of the eligible adult population).

Adolescent vaccination rates

Table 5. Percentage of eligible adolescents vaccinated with one dose against COVID-19, November 27, 2022.

Municipality	Estimated population between 12 and 17 years	Number of adolescents vaccinated with the 1st dose	%
São Lourenço do Órgãos	751	808	107,6
Tarrafal de São Nicolau	593	605	102,0
Maio	713	720	101,0
Ribeira Grande de Santo Antão	1529	1528	99,9
Paúl	563	555	98,6
Ribeira Brava	769	749	97,4
Praia	15511	15113	97,4
São Vicente	7234	7002	96,8
Porto Novo	1810	1668	92,2
São Domingos	1759	1574	89,5
Brava	610	539	88,4
Santa Catarina de Fogo	574	517	90,1
São Filipe	2389	2036	85,2
Santa Catarina de Santiago	4561	3782	82,9
Sal	3487	2840	81,4
Boa Vista	1190	964	81,0
São Miguel	1608	1287	80,0
Ribeira Grande de Santiago	899	702	78,1
Mosteiros	1001	737	73,6
Santa Cruz	3165	2280	72,0
Tarrafal de Santiago	2071	1257	60,7
São Salvador do Mundo	976	582	59,6
Total	53763	47845	89,0

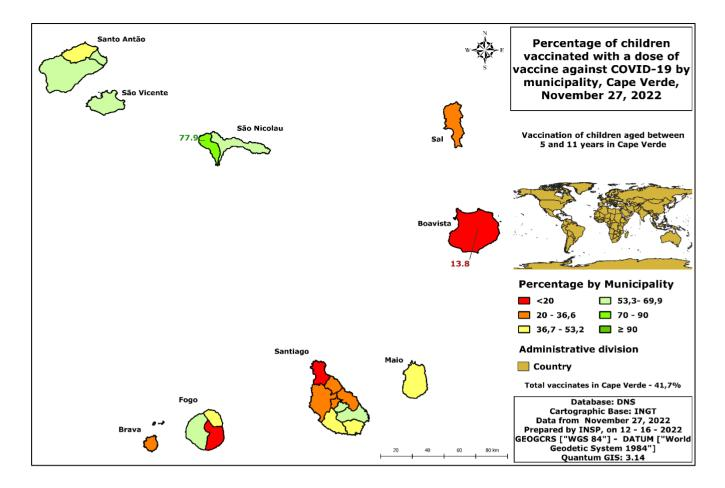
As of November 27, 2022, **47845 (89,0%)** of the estimated eligible adolescent population was vaccinated with one against Covid-19 and **40386 (75%)** were fully vaccinated.

Vaccination rates in children from 5 to 11 years

Table 6. Percentage of eligible children vaccinated with one dose against COVID-19, November 27, 2022.

Municipality	Estimated population between 5 and 11	Number of children vaccinated with the	%
	years	1st dose	
Tarrafal de São Nicolau	661	515	77,9
Ribeira Brava	789	522	66,1
Porto Novo	2117	1374	64,9
São Vicente	8377	5215	62,2
São Domingos	2070	1273	61,4
Paúl	642	379	59,0
São Lourenço dos Órgãos	852	492	57,7
São Filipe	2840	1521	53,5
Maio	792	377	47,6
Ribeira Grande de Santigo	1058	497	46,9
Mosteiros	1180	471	39,9
Praia	20109	7936	39,5
Ribeira Grande de Santo Antão	1782	685	38,4
Sal	4481	1590	35,4
São Salvador do Mundo	1024	317	30,9
Brava	811	247	30,4
Santa Cruz	4091	1212	29,6
Santa Catarina de Santiago	5699	1667	29,2
São Miguel	1837	492	26,7
Tarrafal de Santiago	2381	398	16,7
Santa Catarina de Fogo	674	101	14,9
Boa Vista	1810	250	13,8
Total	66077	27531	41,6

As of November 27, a total of **27531 (41,6%)** children from 5 to 11 years have been vaccinated with the first dose of the vaccine against COVID-19, **3343** more children more than in the previous week and **16719 (14.2%)** were fully vaccinated.



Recommendations from health authorities

- If you experience any symptoms after vaccination, contact the nearest health centre or call the free hotline 800 11 12 for guidance or through the website <u>https://Covid19.cv/vacinas/</u> and fill in the form to report adverse effects following immunization to the Independent Health Regulatory Authority (ERIS).
- Keep the vaccination certificate that serves as proof of vaccination against the COVID-19.
- The booster dose is available for the entire population over 18 years of age who have completed their vaccination schedule for more than 3 months, in two doses.
- The **Nha Card** platform platform that issues the Covid19 certificate with a booster dose. Request or renew your certificate on the website: <u>www.nhacard.gov.cv</u>
- People vaccinated with the first dose and who have already completed 2 months, should look for the vaccination posts to take their second dose of vaccine. To take the booster dose the person must have completed 3 months after taking their 2nd dose.

#VacinaçãoCovid19 #VacinasSalvamVidas

Technical Team:

Ministry of Health, Cabo Verde National Health Directorate National Institute of Public Health, Cabo Verde National Health Observatory

Edition e Publication: National Institute of Public Health, Cabo Verde

Contact: Tel.: (00238) 333 11 04 Email: catarina.veiga@ms.gov.cv











Toll-free hotline: 800 11 12